

The reliable brand!





RS30 | RS40

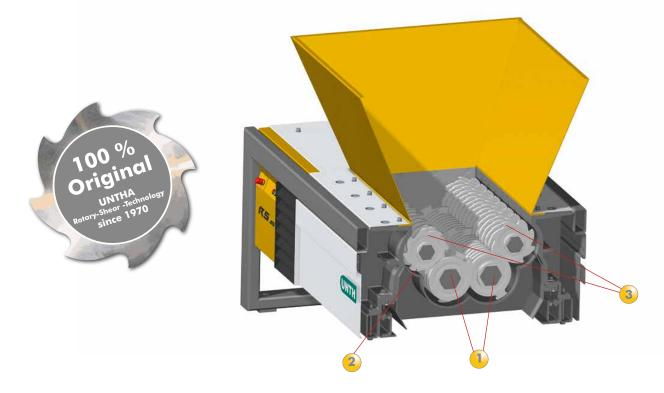
A TRADITION OF RELIABILITY

The reliable and rugged RS30 and RS40 shredders were developed for a wide range of applications and have a proven track record for decades. These compact machines can stand alone or be integrated into comprehensive systems.

Functional design, high availability and consistent throughput are all hallmarks of these tough and dependable machines.

FUNCTION AND DESIGN

Material is drawn into the main cutters (1) and both pre-shredded and re-shredded in a single pass. Material that doesn't pass through the screen (2) is transferred to the secondary cutters (3). The secondary cutters then transport the material back into the cutting chamber for re-shredding. The final product: precisely defined, homogeneous particles.



TYPICAL APPLICATIONS

- Files and folders Dashboards Interior auto trim Bank notes Organic waste CDs Plastic film Green waste Waste rubber Wood waste Cardboard packaging Cardboard tubes Plastic drums Plastic packaging Leather Metal chips
- Oil filters Paper Plastic bottles Production waste Foamed boards Punching scrap Bumpers Tetra pack Textiles
- Transformer coils Packaging material etc.

Options

> Hydraulic ram () for bulky materials



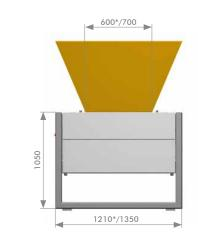
Further Options


- variable frequency drive (VFD) speed control for adjustable throughput and reduction of start-up peaks
- > screw conveyor for efficient discharge of shredded material
- > automatic central lubrication system
- > "UNTHA Carefree package"



TECHNICAL DATA		RS30	RS40
Power	kW	11/15/22	30/37/44
Cutting chamber	mm	450 x 600	750/1000 x 700
No. of cutting shafts		4	4
Speed main shafts	rpm	23	24
Speed secondary shafts	rpm	34	32
Perforated screen Ø	mm	15 - 40	15 - 40
Weight	kg	appr. 2,000	appr. 3,300/3,600

All dimensions in mm.





40 years of expertise. More than 9,000 shredders in daily operation!

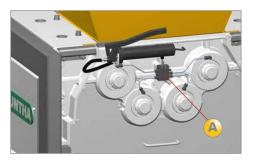
QUALITY FEATURES

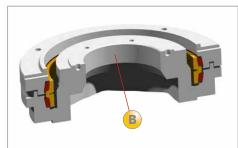
High availability

- > integrated electronic shut-down for unshreddable items
- > resistant to foreign material due to low speed cutting shafts
- > integrated central lubrication system (A)
- maintenance-free mechanical seals B prevent dirt and dust from entering into gears and bearings
- > electric oil level monitoring
- > easily replaceable wear plates C
- straight forward design (no hydraulics, couplings, etc.) ensures reliable operation
- cutting disks with integral collar (no separate spacers) distributes cutting force over wide area


Operational advantages

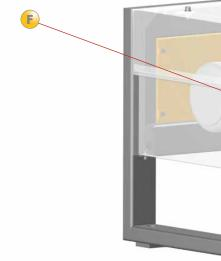
- > quick change screen system (E)
- Reliable drive with two independent motors and robust spur gear (F)
- > unique anti jam screen design G with bevelled sides
- > consistent final particle size
- > one step pre- and re-shredding
- > self feeding for most materials no ram required
- > low noise and dust generation













Functional design

- > operational controls (H) directly at the machine with integrated
- > emergency stop
- new enclosure design protects all components from dirt and dust
- > sectional tubular steel frame () resists warping
- compact design integrates into complex installations without difficulty
- universal discharge flange easily interfaces with downstream components
- > can be loaded from all sides

Unique productive

- > very large screen area ensures high throughput
- > high torque drive easily handles tough materials
- > standard cutting chamber wear plates

Low noise and dust pollution

> low-speed cutting shafts

A SELECTION OF IMPLEMENTED PROJECTS



Application: Solution: Options:

Files and paper RS40 spezielle Schurre, custom hopper Location: Austria



Options:

Location:

Tissue paper RS30 Extraction hood France

2 R 5:00



Application: Hard drives Solution: RS30 Options: Location:

Stand, conveying system, custom hopper Finland



Application: Blister Solution: RS40 Options: Location: Germany



Application: Solution: Options:

Slaughterhouse waste RS40 Ram device supports, custom hopper, Extraction hood Poland



Files and paper Solution: RS40 Options: -Location: Germany



Application: Textiles Solution: RS30 Options: Location: Netherlands



Files and paper Application: Solution: RS40 Options: Stand Location: Germany

Location:

UNTHA RESEARCH & DEVELOPMENT CENTRE

In 2000, UNTHA opened a modern research and development centre where trials and tests with customers' specific materials are simulated under practical conditions. UNTHA

0000

0

CONTRACTOR OF

0

0

The focus is always on the customer and on fulfilling each task in the best possible manner. The technology centre enables us to gain important experience and data so we can offer the ideal shredding solution for any given task.

Take this opportunity and make an appointment at our test and demonstration centre!



The reliable brand!



UNTHA shredding technology

Kellau 141 A-5431 Kuchl / Salzburg, Austria Tel +43 6244 7016 0 Fax +43 6244 7016 1 info@untha.com

www.untha.com

Authorised partner of UNTHA



ReTec Miljø ApS Fjordagervej 38 DK-6100 Haderslev Tel: +45 7456 8106 www.retec.dk **ReTec Miljö AB** Kolonivägen 65 SE-371 54 Karlskrona Tel: +46 (0) 479 130 30 www.retecmiljo.se



All revisions reserved. Subject to setting and printing errors. All illustrations are representative and may deviate from the actual product. © 09/16 UNTHA shredding technology